

WEATHERPROOF UNIVERSAL EXIT



The Weatherproof Universal Exit offers a cost effective solution for applications that require an IP66/67 rated exit. Mounting can be either wall or ceiling with the option of single or double sided decals.

Built with a polycarbonate clear cover and nylon base that is tested to an impact rating of IK10 it is easy to see why it is a popular choice for weatherproof applications.

Applications



Schools



Factories



Car Parks



Public Amenities



Stadiums



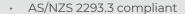
Warehouses

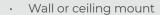


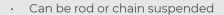




Features and Benefits







- · All directional decals in one box
- Lithium Iron Phosphate or Nanophosphate® battery
- Clevertest Plus System compatible
- · Theatre version available















WEATHERPROOF UNIVERSAL EXIT

| ORDERING INFORMATION | | TS 🕦 | LP 🕦 | L10 🕦 | | |
|--------------------------|--------------------------------|---|-------------|-------------|--|--|
| / PART # | Standard | EWELED-LI | CWELED | LWELED | | |
| | Clevertest / Self-Test Capable | No | Yes | Yes | | |
| TIONS | DALI | - | CWELED-DALI | LWELED-DALI | | |
| TEST OPI | Zoneworks® XT Hive | - | CWELED-HV | LWELED-HV | | |
| | Classic Version | - | - | LCWELED-R 2 | | |
| Carton Quantity | | 4 | | | | |
| Weight - Single (Carton) | | 2.8kg (11.2kg) | | | | |
| Dimensions (L x W x H) | | 410mm x 100mm x 272mm | | | | |
| Directional Options | | All Directional Inserts Included (Excluding theatre versions) | | | | |

| POWER, LAMPS AND BATTERY | TS | LP | L10 | | |
|---------------------------------|--|------------------------|----------------|--|--|
| Power Consumption (Standby/Max) | 1.1W / 2.0W | 2.7W / 5.1W | | | |
| Lamp(s) | 50,000 Hours LEDs |) Hours LEDs | | | |
| Battery | Lithium Iro | Lithium Iron Phosphate | | | |
| Voltage (V) / Capacity (mAh) | 3.2V / 600mAh | 3.2V / 1500mAh | 3.3V / 2500mAh | | |
| Charging Method | Intelligent Current Limited Constant Voltage | | | | |

| TECHNICAL SPECIFICATIONS | | | | |
|--------------------------------|--|--|--|--|
| Operating Mode | Maintained | | | |
| Voltage (V) Frequency (Hz) | 220-240V(50Hz) | | | |
| Construction | Cleverfit Inside Glass Reinforced Nylon Base & PC Cover | | | |
| Viewing Distance | 24m | | | |
| Mounting Type | Wall & Ceiling (Single & Double Sided) | | | |
| Operating Temperature | 0°C to 40°C | | | |
| Ingress Protection Rating (IP) | IP66/67 | | | |
| Impact Rating (IK) | IK10 | | | |

| ACCESSORIES | TS | LP | L10 | | |
|--------------------|---------------|---------------|---------------|--|--|
| Cantilever Bracket | CLVRBRT-CF-WP | CLVRBRT-CF-WP | CLVRBRT-CF-WP | | |

| CLASSIFICATION | TS | LP | L10 | | |
|----------------|------|----|-----|--|--|
| CO | E2 | E2 | E2 | | |
| C90 | E1.6 | E2 | E2 | | |

| SPACING TABLE AND MOUNTING HEIGHTS - AS/NZS 2293.1:2018 (MINIMUM LIGHT LEVEL OF 0.2 LUX) | | | | | | | | | |
|--|------|------|------|------|------|------|------|------|------|
| Classification | 2.1m | 2.4m | 2.7m | 3.0m | 3.3m | 3.6m | 4.0m | 4.5m | 5.0m |
| E1.6 | 4.6 | 4.7 | 4.6 | 0.0 | 0.0 | 0.0 | 0.0 | N/A | N/A |
| E2 | 5.0 | 5.2 | 5.2 | 5.2 | 0.0 | 0.0 | 0.0 | 0.0 | N/A |

For 1 lux and AS/NZS~2293.1: 2005~spacing~tables~please~visit:~https://clevertronics.com.au/spacing-tables/please~visit:~https://c

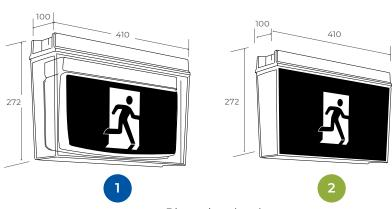
Based on minimum light level of 0.2 lux. Maximum allowed mounting height is 2.7m but for exceptions see AS/NZS 2293.1. Spacing classifications do not apply for theatre versions.

*Warranty information located at: https://clevertronics.com.au/warranty-statement/

Product Configuration:

1 Standard Version

2 Classic Version



Dimensions (mm)

clevertronics.co.nz clevertronics.com.au

1 Caribbean Drive, Scoresby VIC 3179 P +61 3 9559 2700 F +61 3 9559 2799 E info@clevertronics.com.au

